

## Safe Harbour





This presentation and the accompanying slides (the "Presentation"), which have been prepared by **Venus Pipes & Tubes Limited** (the "Company"), have been prepared solely for information purposes and do not constitute any offer, recommendation or invitation to purchase or subscribe for any securities, and shall not form the basis or be relied on in connection with any contract or binding commitment whatsoever. No offering of securities of the Company will be made except by means of a statutory offering document containing detailed information about the Company.

This Presentation has been prepared by the Company based on information and data which the Company considers reliable, but the Company makes no representation or warranty, express or implied, whatsoever, and no reliance shall be placed on, the truth, accuracy, completeness, fairness and reasonableness of the contents of this Presentation. This Presentation may not be all inclusive and may not contain all of the information that you may consider material. Any liability in respect of the contents of, or any omission from, this Presentation is expressly excluded.

Certain matters discussed in this Presentation may contain statements regarding the Company's market opportunity and business prospects that are individually and collectively forward-looking statements. Such forward-looking statements are not guarantees of future performance and are subject to known and unknown risks, uncertainties and assumptions that are difficult to predict. These risks and uncertainties include, but are not limited to, the performance of the Indian economy and of the economies of various international markets, the performance of the industry in India and world-wide, competition, the company's ability to successfully implement its strategy, the Company's future levels of growth and expansion, technological implementation, changes and advancements, changes in revenue, income or cash flows, the Company's market preferences and its exposure to market risks, as well as other risks. The Company's actual results, levels of activity, performance or achievements could differ materially and adversely from results expressed in or implied by this Presentation. The Company assumes no obligation to update any forward-looking information contained in this Presentation. Any forward-looking statements and projections made by third parties included in this Presentation are not adopted by the Company and the Company is not responsible for such third-party statements and projections.

All Maps used in the presentation are not to scale. All data, information, and maps are provided "as is" without warranty or any representation of accuracy, timeliness or completeness



# Venus Pipes & Tubes Limited



#### **Vision**

Making ourselves as first reference and preference in stainless steel pipes and tubes manufacturer



#### Mission

To provide quality and flawless service for dealing with customer / supplier and distributors



#### **Core Values**

Working with the highest ethical standards in all aspects of our activities

70+

Clientele base out of Fortune 500 Companies in India

Exports to more than

25+ Countries

114%

PAT CAGR from FY20 to FY24

8.0%

Market Share for Seamless Pipes in FY24 compared to 1.6% in FY20 Total installed capacity of

**38,400 MT** p.a. & along with

Backward Integration of

~14,400 MT p.a.

**Diversified** 

**End-user Industries** 



Committed on being a leading manufacturer and provider of high-quality Stainless-steel pipes and tubes for demanding and challenging applications

## **Key Operational Highlights**

- ✓ Strong export demand continued during the quarter, with exports rising by 153% YoY. Growth was driven by robust demand from the U.S. and Middle East & Africa market for welded pipes and tubes, while European demand continued to remain strong
- ✓ Market acceptance for our products continues to grow with wide range of offerings and superior quality of our products helping us secure key approvals from companies across sectors such as Oil & Gas, Power and Engineering
- ✓ The Phase 1 capex is progressing as follows:
  - ✓ The high-grade stainless and titanium welded tubes project, with a production capacity of 3,600 MTPA, remains on track for completion by the end of March 2025
  - ✓ The fittings project is expected to commence operations in H1FY26
- ✓ The Phase 2 expansion which includes:
  - √ 4,800 MTPA capacity for seamless pipes/tubes, is progressing as
    planned and is set to begin operations in December 2025
  - ✓ Additionally, we are enhancing our piercing line capacity backward integration for seamless pipes by 4,800 MTPA, further strengthening our manufacturing capabilities
- ✓ Company has received additional Rs 8.16 Crores in February from holders of convertible warrants in accordance with the terms of the preferential allotment taking the total amount received till date to Rs 35.06 crores

## **Key Financial Highlights**

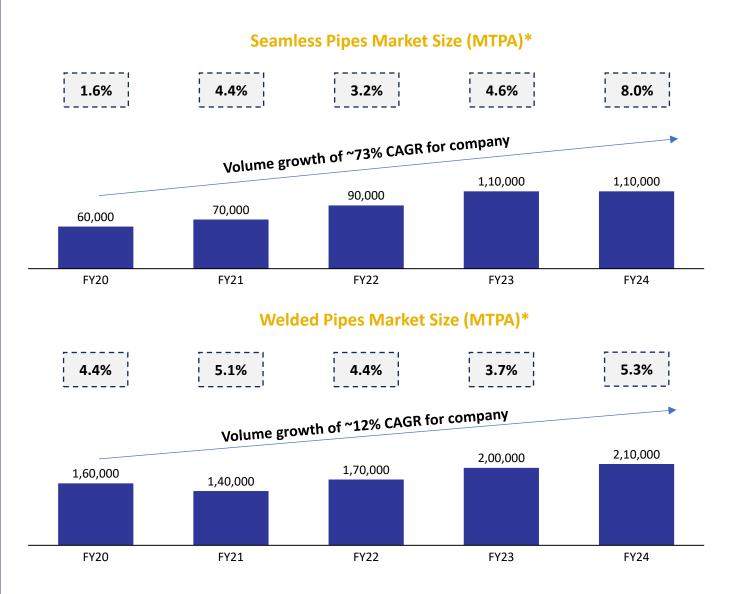
			-	
(	100	L	<i>y</i> • •	_
	 _	-		-

Revenue	EBITDA	PAT
Rs. 231.3 Crs	Rs. 37.2 Crs	Rs. 18.0 Crs
Up by <b>11.7% Y-o-Y</b>	EBITDA Margins 16.1%	PAT Margins 7.8%

#### **9MFY25**

Revenue	EBITDA	PAT
Rs. 700.4 Crs	Rs. 126.0 Crs	Rs. 69.2 Crs
Up by <b>21.2% Y-o-Y</b>	Up by <b>24.4% Y-o-Y</b>	Up by <b>13.6% Y-o-Y</b>
	EBITDA Margins 18.0%	PAT Margins 9.9%

## Domestic market share gain in both segments driven by capacity expansion, wider geographical reach & strategic investment in key talent



- Volumes for Seamless pipes grew by ~8x over years resulting in market share increase from 1.6% in FY20 to 8.0% in FY24 for Seamless Pipes on account of backward integration and addition of smaller sizes of tubes
- Welded Pipes saw a increase in market share from 4.4% in FY20 to 5.3% in FY24 on the back of capacity addition of higher dia pipes
- Overall company's market share improved from 3.6% in FY20 to 6.2% in FY24
- We aim to further increase our market share with addition of new value-added products and increasing our market penetration

**Venus Pipes Market Share** 

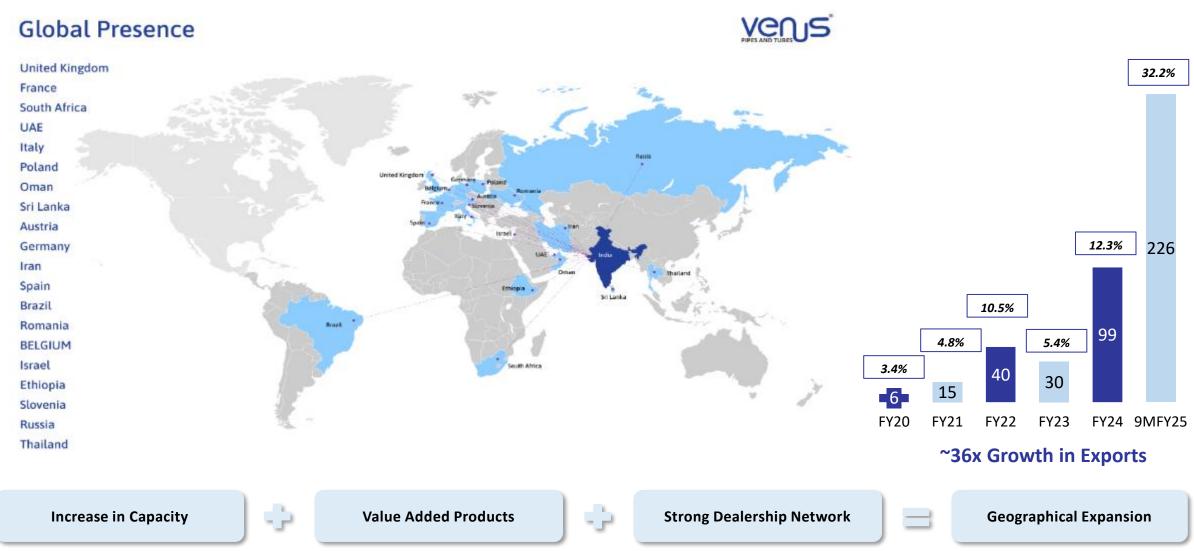
# **Geographical Expansion**





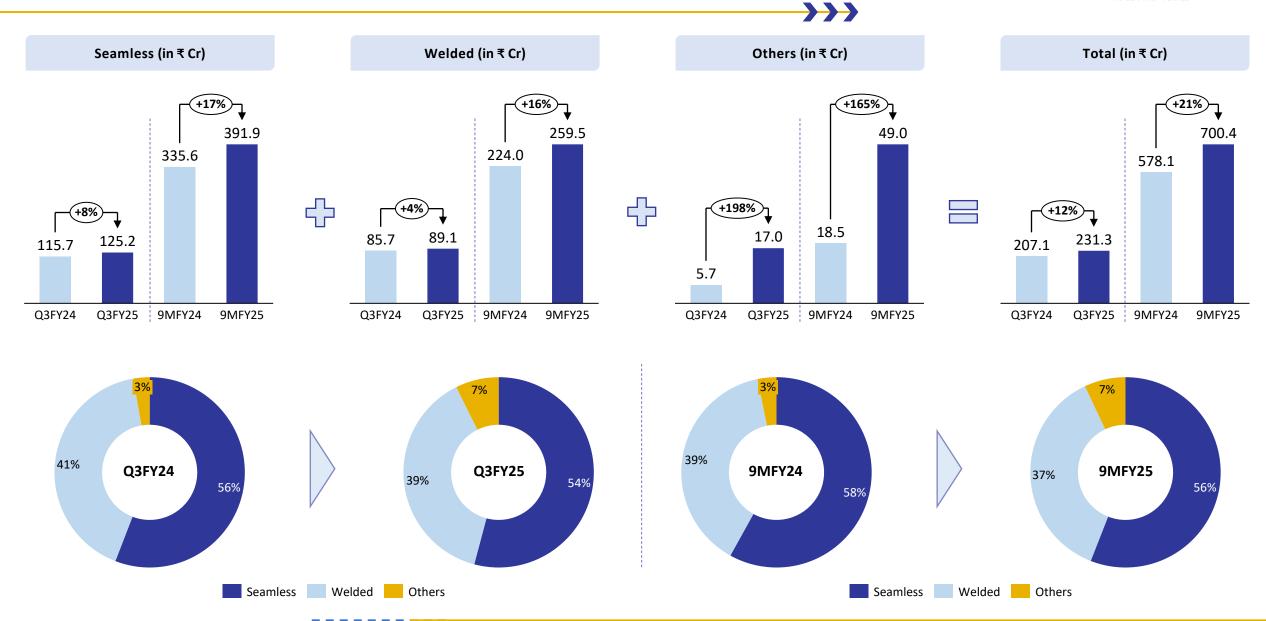
## **Exports in More than 25+ Countries**

**Contribution from Export Revenue (In Crs)** 



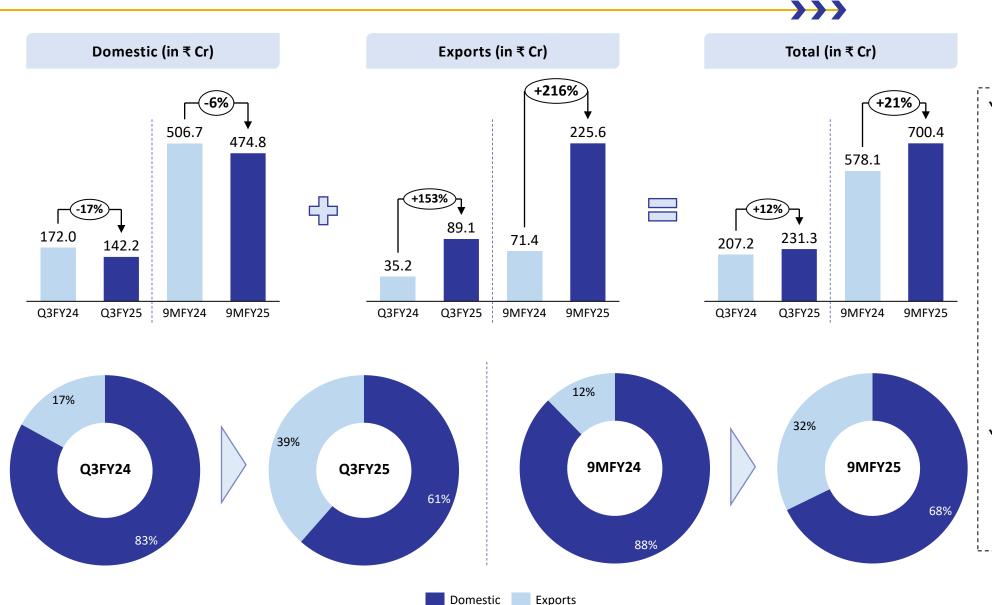
# Revenue Split across Segment – Q3 & 9MFY25





# Revenue Split across Geographies - Q3 & 9MFY25



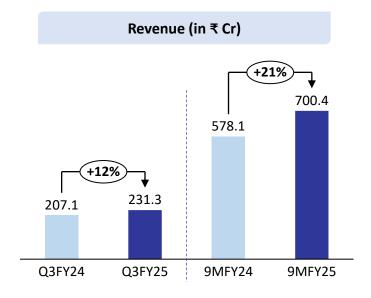


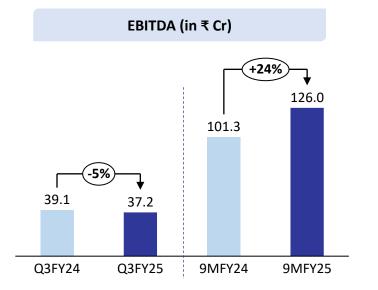
- ✓ Domestic sales continue to be impacted by subdued private and government sector capex. We anticipate this slowdown in the domestic market to persist; however, we remain optimistic about growth. Our confidence is driven by increasing market share gains from unorganized players and the upcoming launch of fittings and other value-added products, which will strengthen our position as a comprehensive piping solutions provider for customers
- Exports witnessed a threefold growth year-on-year for the quarter, driven by strong global demand for our products and our continued efforts to expand market penetration

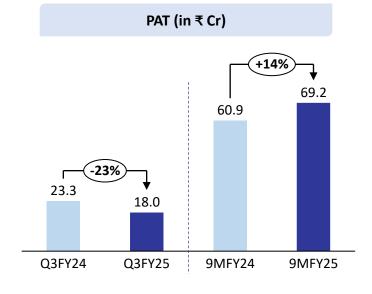
# Key Financial Highlights – Q3 & 9MFY25

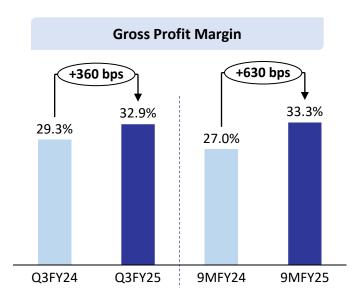


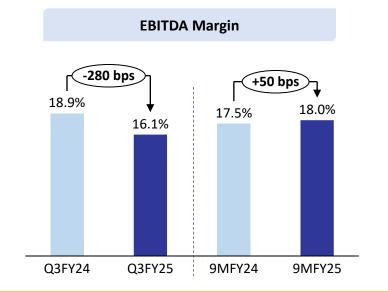


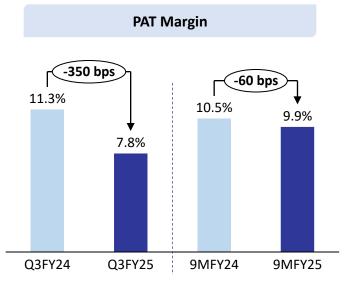












# Profit & Loss Account





Profit and Loss (in ₹ Cr)	Q3FY25	Q3FY24	YoY	9MFY25	9MFY24	YoY
Revenue from Operations	231.3	207.1	11.7%	700.4	578.1	21.2%
Cost of Goods Sold	155.3	146.5		467.5	422.1	
Gross Profit	76.0	60.6	25.4%	232.9	156.0	49.3%
Gross Profit Margins (%)	32.9%	29.3%	360 bps	33.3%	27.0%	630 bps
Employee Cost	10.3	6.2		27.6	15.8	
Other Expenses	28.5	15.3		79.3	38.9	
EBITDA	37.2	39.1	-4.9%	126.0	101.3	24.4%
EBITDA Margins (%)	16.1%	18.9%	-280 bps	18.0%	17.5%	50 bps
Other Income	0.9	2.0		5.6	3.0	
Depreciation	4.8	3.7		13.7	7.9	
EBIT	33.3	37.4	-11.0%	117.9	96.4	22.3%
Finance Cost	9.1	6.2		24.9	14.6	
Profit before Tax	24.2	31.2	-22.4%	93.0	81.8	13.7%
Tax	6.2	7.9		23.8	20.9	
Profit After Tax	18.0	23.3	-22.7%	69.2	60.9	13.6%
PAT Margins (%)	7.8%	11.3%	-350 bps	9.9%	10.5%	-60 bps

## Management Commentary







**Arun Kothari**Managing Director

# Commenting on the Q3 & 9MFY25 performance of the company Mr. Arun Kothari, Managing Director for Venus Pipes & Tubes Limited Said,

We are pleased to report steady performance for the quarter, with revenues growing by 11.7% to Rs. 231.3 crores, compared to Rs. 207.1 crores in the same period last year. Growth remained strong over the nine-month period, with revenues rising 21.2% year-on-year to Rs. 700.4 crores. EBITDA stood at Rs. 37.2 crores for Q3FY25, while for 9MFY25, it reached Rs. 126.0 crores, reflecting a 24.4% growth. Profit for the quarter stood at Rs. 18.0 crores, with 9MFY25 profit at Rs. 69.2 crores.

On geographical front, we continued our strong export momentum, achieving a 153% year-on-year growth for the quarter—our highest-ever quarterly export revenue. Our share of exports revenue stood at 38.5% for the quarter. Additionally, our focus on expanding in the U.S. market is yielding results, with strong sales driven by a well-established team and a growing network of dealers. We are seeing strong demand for welded pipes in US, Middle East and African markets. European markets continue to remain strong for us with increasing penetration owing to competitive pricing and superior quality of our products.

Domestically, sales remain impacted by sluggish private and government sector capex. While we anticipate this trend to persist in the near term, we remain optimistic about growth on the back of market share gains from unorganized players and with the introduction of fittings and other value-added products, we are positioned as a one-stop piping solutions provider for our customers.

We continue to secure approvals from leading industry players, reinforcing the trust in our product quality. Our focus remains on expanding our SKU offerings, enhancing our manufacturing capabilities with higher-grade pipes and tubes, and penetrating new geographies.

Looking ahead, we remain committed to driving growth through market expansion, innovation, and operational excellence. With a strong export trajectory, increasing acceptance of our value-added products, and strategic investments in capacity expansion, we are well-positioned to capitalize on future opportunities.

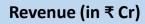
# HISTORICAL FINANCIAL HIGHLIGHTS

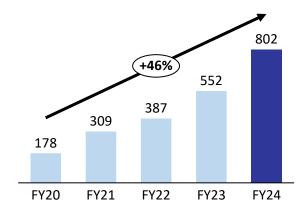


# **Key Historical Financials**

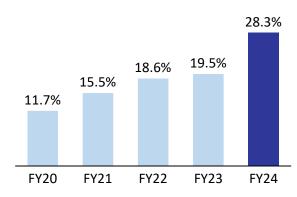




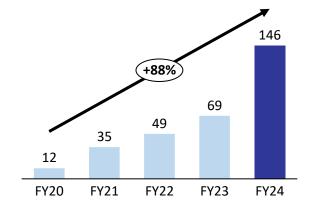




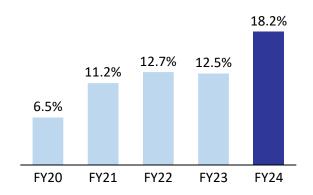
**Gross Profit Margin** 



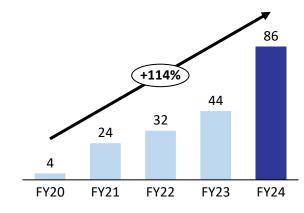
EBITDA (in ₹ Cr)



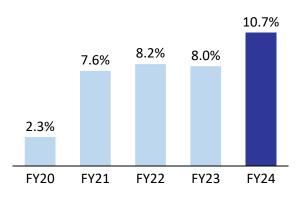
**EBITDA Margin** 



PAT (in ₹ Cr)



**PAT Margin** 



# Historical Profit & Loss Account





Profit and Loss (in ₹ Cr)	FY24	FY23	FY22	FY21	FY20	CAGR
Revenue from Operations	802.2	552.4	386.9	309.3	177.8	45.7%
Cost of Goods Sold	575.3	444.6	315.0	261.5	157.0	
Gross Profit	226.9	107.8	71.9	47.9	20.8	81.7%
Gross Profit Margins (%)	28.3%	19.5%	18.6%	15.5%	11.7%	1600 bps
Employee Cost	22.4	10.2	6.2	3.2	2.7	
Other Expenses	58.2	28.5	16.4	9.9	6.5	
EBITDA	146.3	69.1	49.3	34.8	11.6	88.5%
EBITDA Margins (%)	18.2%	12.5%	12.7%	11.2%	6.5%	1200 bps
Depreciation	11.8	1.9	1.4	1.0	2.1	
Other Income	3.2	2.4	2.1	2.7	1.5	
EBIT	137.7	69.5	49.9	36.5	11.0	88.1%
Finance Cost	22.1	9.8	7.1	5.6	4.6	
Profit before Tax	115.6	59.7	42.9	31.0	6.5	105.4%
Tax	29.7	15.5	11.2	7.32	2.4	
Profit After Tax	85.9	44.2	31.7	23.6	4.1	113.9%
PAT Margins (%)	10.7%	8.0%	8.2%	7.6%	2.3%	840 bps

# Historical Balance Sheet





Assets (in ₹ Cr)	Mar-24	Mar-23	Mar-22	Mar-21	Mar-20
Non - Current Assets	302.2	206.6	30.4	20.9	17.5
Property Plant & Equipments	281.0	59.8	21.3	19.5	12.2
CWIP	12.1	121.6	7.4	-	3.2
Intangible assets	0.9	0.1	0.1	0.1	0.1
Other Financial Assets	2.6	2.1	1.7	1.3	2.0
Other Non - Current Assets (Net)	5.6	23.0	-	-	-
<b>Current Assets</b>	455.4	300.9	217.5	116.6	89.7
Inventories	226.0	166.9	93.5	44.2	44.3
Financial Assets					
(i)Investments	3.1	2.9	1.4	-	-
(i)Trade receivables	177.1	70.5	73.5	45.1	30.7
(ii)Cash and cash equivalents	1.1	10.8	0.0	0.1	0.4
(iii)Bank balances other than cash and cash equivalents	6.6	15.2	7.3	4.4	5.0
Other Financial Assets	2.2	0.1	0.7	2.6	0.0
Other Current Assets	39.3	34.5	41.1	20.4	9.3
Total Assets	757.6	507.5	247.9	137.5	107.2

Equity & Liabilities (in ₹ Cr)	Mar-24	Mar-23	Mar-22	Mar-21	Mar-20
Total Equity	406.1	322.2	128.5	39.9	16.3
Share Capital	20.3	20.3	15.2	8.7	8.7
Reserves & Surplus	385.8	301.9	113.3	31.2	7.5
Non-Current Liabilities	42.5	26.8	15.6	19.5	20.1
Financial Liabilities					
(i) Borrowings	34.0	24.7	14.3	18.5	18.6
(ii) Lease Liabilities	0.0	0.0	0.2	0.3	0.4
Provisions	1.1	0.6	0.3	0.2	0.2
Deferred Tax Liabilities	7.4	1.5	0.7	0.4	0.9
<b>Current Liabilities</b>	309.0	158.5	103.7	78.2	70.9
Financial Liabilities					
(i) Borrowings	115.3	65.8	54.4	19.0	24.0
(ii) Trade Payables	173.8	74.1	33.5	42.4	41.3
(iii) Lease	0.0	0.0	0.0	0.1	0.1
(iii) Other Financial Liabilities	5.4	6.3	0.2	0.1	0.0
Other Current Liabilities	4.6	6.1	5.5	6.2	3.1
Current tax liabilities (net)	9.8	6.2	10.2	10.3	2.4
Provisions	0.1	0.0	0.0	0.0	0.0
Total Equity & Liabilities	757.6	507.5	247.8	137.5	107.2

# Historical Abridged Cash Flow Statement



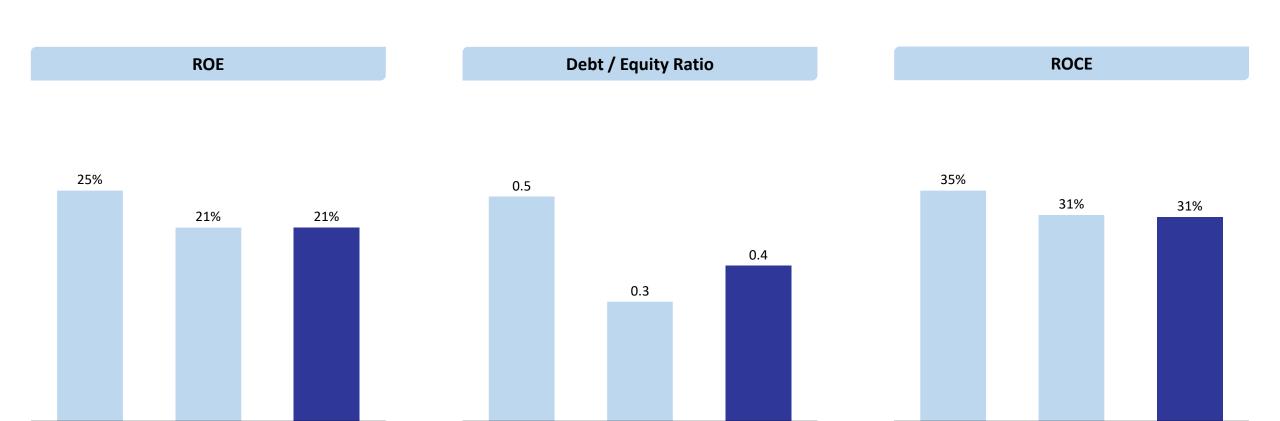


Particulars (in ₹ Cr)	FY24	FY23	FY22	FY21	FY20
Net Profit Before Tax	115.6	59.7	42.9	31.0	6.5
Adjustments for: Non -Cash Items / Other Investment or Financial Items	29.8	7.1	5.6	5.1	4.1
Operating profit before working capital changes	145.4	66.8	48.5	36.1	10.6
Changes in working capital	-73.1	-39.4	-97.4	-24.0	-7.1
Cash generated from Operations	72.3	27.4	-49.0	12.1	3.5
Direct taxes paid (net of refund)	20.1	18.7	11.0	0.7	1.1
Net Cash from Operating Activities	52.2	8.7	-60.0	11.3	2.4
Net Cash from Investing Activities	-99.7	-167.4	34.1	-2.4	-12.4
Net Cash from Financing Activities	37.8	169.4	25.8	-9.2	10.0
Net Decrease in Cash and Cash equivalents	-9.7	10.7	0.0	-0.3	0.1
Add: Cash & Cash equivalents at the beginning of the period	10.7	0.0	0.1	0.4	0.3
Cash & Cash equivalents at the end of the period	1.0	10.7	0.0	0.1	0.4

# **Key Return Ratios**







FY23

FY24

FY22

FY23^

FY23\*


FY24

FY22

FY22

FY24

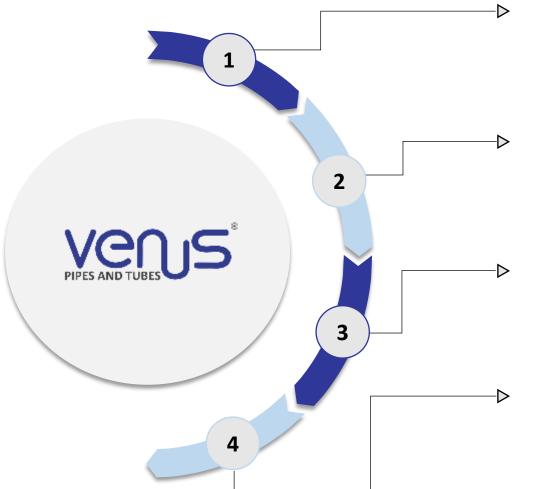
# **Capex Update**



# Capex Update 1: Foraying into Fittings Solutions







## **Expanding offerings to include comprehensive range of fittings solutions**

Building on our reputation and execution track record, we are diversifying our product portfolio to encompass a wide selection of fittings, leveraging our expertise to provide complete PFF (Piping, Fittings & Flanges) solutions to our customers across industries

## Faster approval on back of proven track record of serving diverse clients

Our longstanding commitment in delivering top-notch solutions to our clients has earned us a **loyal clientele base** with trust, which will enable us in **getting faster approvals** 

## Complementary to pipes business, low competition a strategic advantage

Fittings represent a value-added product line that complements our pipes business, with only a handful of competitors in the industry. This advantageous position provides us with a strategic edge over competition allowing us to offer a basket of products and increasing our SKUs to position ourselves as complete fittings solutions provider

## Existing wastages/scrap key raw material for fittings solutions

Internal wastages generated from pipes business will form a part of raw material used for fittings business along with wastage procurement from other players, allowing us to save high raw material costs thereby enhancing our profitability

Fitting companies play a vital role in facilitating the efficient operation of industrial processes by providing high-quality fittings that enables the seamless flow and control of fluids and gases within complex piping systems

# Fitting Project - Key Highlights



1

## **Product Range**

Wide range of fittings such as elbows, tees, reducers, joints, flanges etc. designed to meet the specific requirements of different industries and applications 2

## **Material Expertise**

We will work with various metals to ensure compatibility with the substances being transported and environmental conditions



## Customization

We will provide customization services to tailor fittings according to clients' specifications, which may involve modifications in size, shape, material, or other parameters

4

## **Quality Assurance**

Strict quality control standards to ensure the reliability, durability, and safety of their products, while complying with industry regulations and certifications

Faster approvals expected, given our strong relations and proven track record of delivering quality products





 $\longrightarrow$ 







## Capex Update 2 : Value added Welded Tubes





**Description** 

#### **Details**

**Impact** 

Value Added Product Line

Introducing a specialised product line of stainless and titanium welded tubes aimed at enhancing our competitive edge and profitability

**Capacity Expansion** 

**Low Competition** 

These specialized tubes represent critical innovation in an industry where such products are manufactured by only a select few players

High precision engineering which makes it difficult for other players to enter the market

Revenue Growth & Margin Improvement

High reliability in critical applications

These value-added tubes are crafted to meet the demanding industrial requirements, boasting exceptional strength, precision, and resistance to corrosion

Increased Market
Dominance

Increased sector outreach

We will manufacture both – **Hygienic SS & Titanium grade of Tubes** allowing us to diversify into sectors requiring critical application such as **food processing, pharma** along with **nuclear and power sector** as well

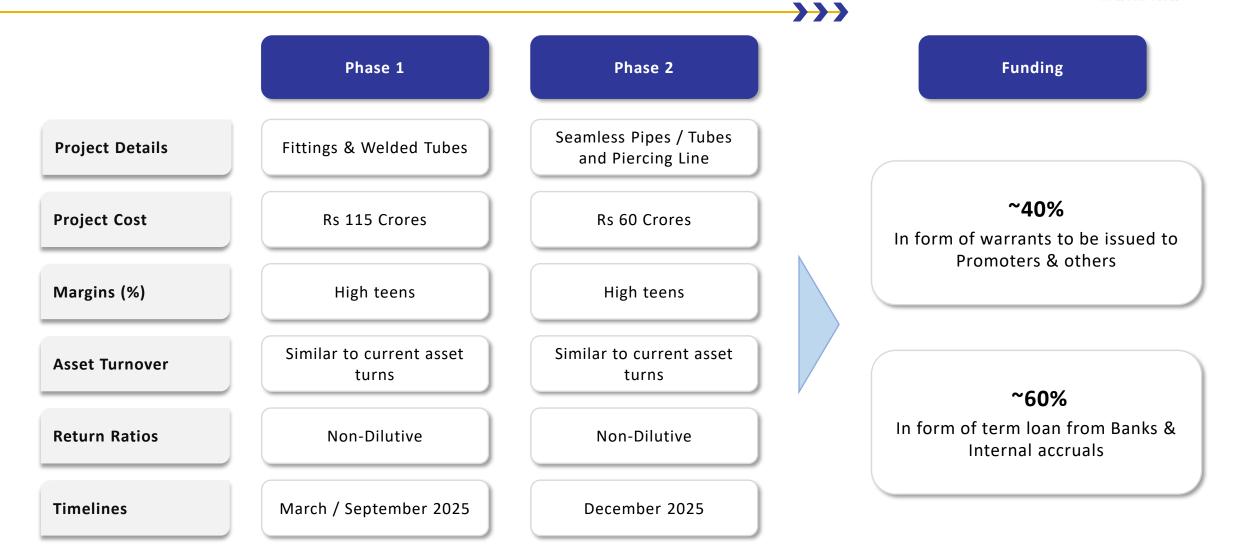
Value Added Premium Products

Phase 1: Includes capacity expansion for setting up of value-added Fittings & Welded Tubes; to be completed by March 2025 / September 2025

Phase 2: Includes capacity expansion for setting up of value-added Seamless - Pipes / Tubes; to be completed by December 2025


## Financial Contours





Foraying into these value-added product lines present a high Return on Capital Employed (ROCE) opportunity for the company, poised to amplify profitability and drive sustained financial growth

# **Company Overview**



# **Product Portfolio & Applications**





## Products manufactured are as per the International Standards to cater both Domestic & International markets



Stainless Steel High Precision and Heat Exchanger Tubes



Stainless Steel Hydraulic and Instrumentation Tubes



**Stainless Steel Seamless Pipes** 



Stainless Steel Welded Pipes



Stainless Steel Box Pipes

## **Applications**

- Heat Exchangers
- Pressure Vessels
- · Chemical and Fertilizer
- Marine Equipment's
- Refinery and Petrochemical
- Process Industry
- Dairy/Pharmaceutical industry
- Nuclear Power Generation
- Automotive
- Aerospace

- Nuclear & Thermal Power generation
- · Oil and Gas
- Process Industries
- · Chemical and Fertilizer
- Nuclear Power
- Food & Beverage Processing
- Automotive
- Aerospace
- · Medical and Pharmaceutical

- Onshore and Offshore Oil and Gas Production, Exploration and Transport
- (OCTG Oil Country Tubular Goods)
- · Chemical & Petrochemical
- · Energy and Power
- Mechanical and Plant Engineering
- Marine Equipment's
- Pulp & Paper
- Pharmaceutical Industry

- · Chemical & Petrochemical
- Gas Industry
- · Power Generation
- Mechanical and Plant Engineering
- Marine Equipment's
- Pulp & Paper
- Pharmaceutical Industry

- Multiple industries especially for industries having structural fittings like
  - Factories
  - Warehouses
  - Temporary structures







Chemical



**Engineering** 



**Fertilizers** 



**Pharmaceutical** 



**Power** 



**Food Processing** 



Paper



Oil & Gas



Aerospace

## State of the Art Infrastructure...





Strategically located Manufacturing facility at Dhaneti (Kutch) within **proximity of Kandla & Mudra ports for enabling imports and exports** 



Facility on a land measuring 2,02,545 Sq. Mt.





**>>>** 







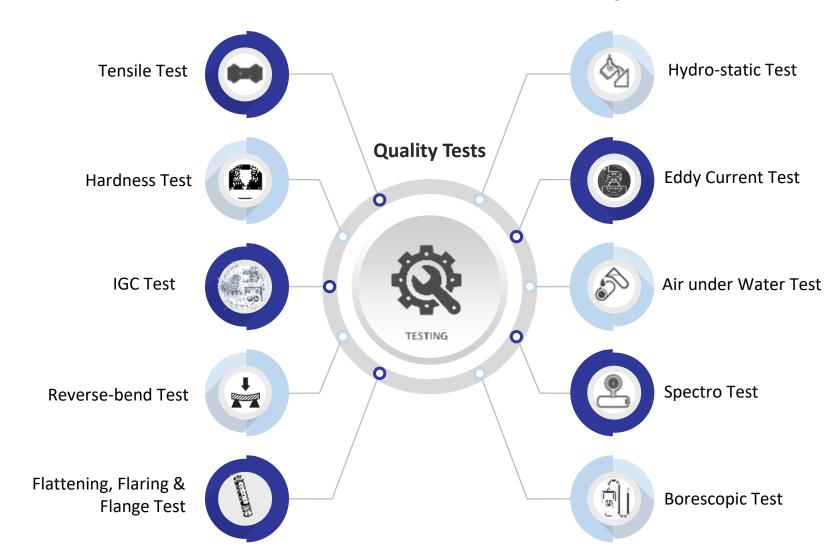




**Destructive Tests** 



## Rigorous testing system for our products to **Ensure Finest Quality** is delivered for our products



# Marquee Clientele













































































## **Awards & Certifications**





Calendar Years	Certifications & Accreditations
2016	Our manufacturing facilities at Dhaneti have been accredited with management system standards certificate for compliance with ISO 9001: 2015 & ISO 14001:2015 requirements
2017	Our Company has been verified and recognized as material manufacturer according to AD 2000 - Merkblatt W0 by The TÜV NORD Systems GmbH & Co. KG.
2017	Our Company has been certified as quality-assurance system related to the material by The TÜV NORD Systems GmbH & Co. KG.
2018	Our Company has received approval for manufacturing of Carbon Steel, Alloy Steel, Stainless Steel Welded & Seamless Pipes up to 400 mm NB / Tubes up to 101.60 mm O.D. & U-Tubes under inspection of Indian Boiler Regulations – 1950 from the Office of the Director of Boiler, Gujarat.
2018	Our manufacturing facilities at Dhaneti have been accredited with management system standards certificate for compliance with ISO 45001: 2018
2022	Our company received approval of Bureau of Indian Standard (BIS) for Stainless steel Seamless and Welded Pipes and Tubes











IBR Certificate TUV – AD 200 Merkblatt W0

ISO Certificate

**BIS Certification for Seamless Pipes** 

**BIS Certification for Welded Pipes** 

# **Experienced Board of Directors**





Arun Kothari
Chairman & Managing
Director

Associated with the Company since 2021 as a Director. A qualified Chartered Accountant and holds a bachelor's degree in commerce from Rajasthan University



**Jayantiram M Choudhary** 

Whole Time Director

Associated with the Company since its incorporation. Over ten years of experience in the steel industry



**Megharam S Choudhary** 

Whole Time Director

Associated with our Company since its incorporation. Over 15 years of experience in the stainless steel welded pipes and tubes industry.



**Dhruv M Patel** 

Whole Time Director

Associated with the Company since 2015. Holds a bachelor's degree in engineering from University of Pune and a master's degree in technology from CEPT University.



**Kailash Nath Bhandari** 

Independent Director

Bachelor's degree in law from Jodhpur University and has over 18 years of experience in the insurance sector. On the Board of Hindalco Industries Limited as an independent director



**Pranay Ashok Surana** 

**Independent Director** 

Masters in engineering from the Indian Institute of Technology, Bombay. Founder of Flyrobe and has been featured on the coveted Forbes 30 under 30 in the Asia list (2017) and in the India list (2019).



**Komal Lokesh Khadaria** 

**Independent Director** 

Member of Institute of Companies Secretaries of India ("ICSI") and holds a bachelor's degree in commerce. Holding nine years of experience and has held the position of Chairperson of Surat Chapter of ICSI



**Shyam Agarwal** 

**Independent Director** 

Doctorate in law from University of Rajasthan and has over fifteen years of experience. A member of the quality review board of the ICAI, New Delhi; and Chairman and independent director of ICMAI Registered Valuers Organization, New Delhi.

# Strong Management Team





#### **Arun Kothari**

Chairman & Managing Director

Associated with the Company since 2021 as a Director. A qualified Chartered Accountant and holds a bachelor's degree in commerce from Rajasthan University

### **Jayantiram M Choudhary**

Whole Time Director

Associated with the Company since its incorporation. Over ten years of experience in the steel industry

#### **Megharam S Choudhary**

Whole Time Director

Associated with our Company since its incorporation. Over 15 years of experience in the stainless steel welded pipes and tubes industry.

#### **Dhruv M Patel**

Whole Time Director

Associated with the Company since 2015. Holds a bachelor's degree in engineering from University of Pune and a master's degree in technology from CEPT University.

#### **Kunal Bubna**

**Chief Financial Officer** 

Associated with the Company since July 2021. Is a fellow member of the Institute of Chartered Accountants of India and the ICSI with fourteen (14) years of experience.

#### **Pavan Kumar Jain**

Company Secretary and Compliance Officer

Associated with us as manager (finance and accounts) since August 2020. A qualified company secretary holding three (3) years of experience in finance, accounting and secretarial work

### Kumar Shishir C Sinha President (Marketing)

With our Company since March 01, 2021. Holds a degree of bachelors in arts from Magadh University and has over 30 years of experience in the stainlesssteel pipes and tubes.

# STRATEGIES TO SUPPORT GROWTH

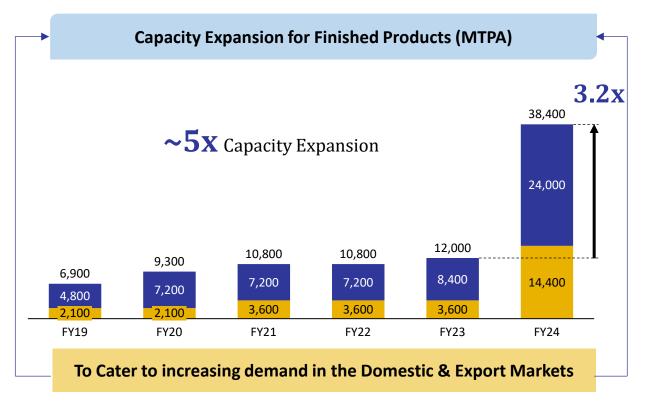


THE ARTERIES OF INDUSTRIAL FLOW

# Capacity Expansion & Backward Integration







## **Completed Capacity Expansion**

Doubioulous	Prev	Previous		rent
Particulars	Size (mm) Capacity		Size (mm)	Capacity
Seamless	6 – 114.3	3,600 MTPA	6 – 219.3	14,400 MTPA
Welded	6 – 219.3	8,400 MTPA	6 – 1,422.4	24,000 MTPA
			NA	~14,400 MTPA
Mother Hollow (Backward Integration for Seamless Pipes)	NA	0	With some additional cost of modifications, the company car produce Mother Hollow Pipes of ~14,400 MT	

## **Upcoming Capacity Expansion**

Phases	Сарех	Timelines
Phase 1: Setting up of value-added Fittings & Welded Tubes	Rs 115 Crores	March / September 2025
Phase 2: Setting up of value-added Fittings, Welded / Seamless – Pipes / Tubes	Rs 65 Crores	December 2025





## **Capacity Expansion**

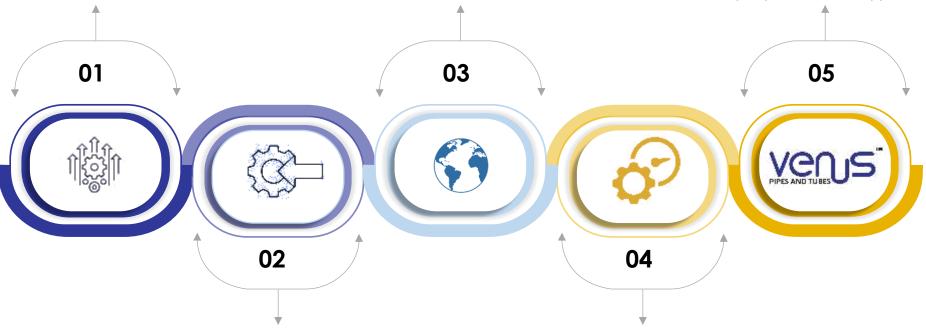
Expanding our existing manufacturing capacity for welded pipes/tubes (including titanium grade) and seamless pipes/tubes; and foraying into value added fittings business

### **Geographical Expansion**

We intend to leverage our existing relationships to further deepen our presence in the European Union market and make in roads in US, Middle East and African markets

#### **Brand Value**

We intend to make consistent efforts to strengthen our brand "Venus" and enhance our brand visibility for attaining parity with our industry peers.



#### **Backward Integration**

Installed piercing line for manufacturing of hollow pipes with the capacity of 14,400 MTPA, as our backward integration strategy. With the piercing plant, we are now able to produce hollow pipes from SS round bar

### **Better Efficiency**

Installed an acid regeneration plant ("ARP") where the consumption of acid in our manufacturing process will get reduced, which in turn improve our operating margins



# **Thank You**



## **Venus Pipes & Tubes Limited**

CIN: L74140GJ2015PLC082306

Mr. Kunal Bubna ( Chief Financial Officer )

cs@venuspipes.com

# SGA Strategic Growth Advisors

## **Strategic Growth Advisors Private Limited**

CIN: U74140MH2010PTC204285 Mr. Sagar Shroff / Mr. Ayush Haria sagar.shroff@sgapl.net / ayush.haria@sgapl.net +91 98205 19303 / +91 98204 62966